ptions

ther

PD3 series PD2 series STU-3000

PSB series PTU2 series

PB-2430-1

CC-ST-1024

BB series PJ series CC-PJ-0707

PSCC series PSB3-30024

Lens Filters Diffusion Plates Polarization Plates Light Control Films Brackets Other Extension Cables Units

Control I

# Options Other

## Refer to our website for product details.

CCS options Use a search engine.



You can also use your smartphone or cell phone.



Protective plate CV series

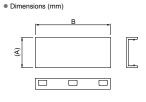
Adapter AD series Lens attachment rings MR series FA series JP-LDL2 Fixtures

# Protective plates

Protects the emitting part of the Light Unit. \* It is not intended to protect against dust or water.

#### CV series

Mandalanana	Applicable Light Unit	Dimensions		
Model name	(Common for all colors)	A	В	
CV-LDL2-41X16	LDL2-41X16		46	
CV-LDL2-80X16	LDL2-80X16	23.2	84.7	
CV-LDL2-119X16	LDL2-119X16		123.7	
CV-LDL2-74X30	LDL2-74X30		79	
CV-LDL2-146X30	LDL2-146X30	37.2	150.7	
CV-LDL2-218X30	LDL2-218X30		222.7	
CV-LDL2-266X30	LDL2-266X30		270.7	



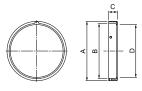
# Adapters ()

Use when installing a diffusion plate or polarization plate to the Light Unit.

### AD series

Model name	Applicable Light Unit (Common for all colors)	Dimensions			
		А	В	С	D
AD-LDR-32	Common for LDR2-32	Ø32.2	Ø28	7	Ø36
AD-LDR-42	Common for LDR2-42	Ø42.2	Ø38	'	Ø46
AD-LDR-50	Common for LDR2-50	Ø54	Ø50.2		Ø48
AD-LDR-90	Common for LDR2-90	Ø96	Ø90.2	8	Ø84
AD-LDR-120	Common for LDR2-120	Ø126	Ø120		Ø114





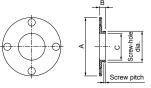
# 🖹 Lens attachment rings 💋

You can directly install the Light Unit to the screw section for the lens filter. Perfect for environments with narrow installation spots.

#### MR series

	Applicable Light Unit (Common for all colors)	Notes		Dimensions		
Model name		Screw hole dia.	Screw pitch	А	В	С
MR-LDR-32-M25	Common for LDR2-32	M25.5		Ø36	10	Ø12
MR-LDR-32-M27		M27				
MR-LDR-32-M30		M30.5	P0.5			
MR-LDR-50-M25	Common for LDR2-50	M25.5	P0.5			Ø22
MR-LDR-50-M27		M27		Ø48	5	Ø24
MR-LDR-50-M30		M30.5				Ø27

Dimensions (mm)



🔊 Fixtures 🛛 🏹 🥜

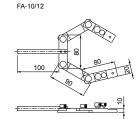
These fixtures are optimal for workpiece testing and temporary setting.

#### FA series

Model name	Notes			
FA-10	Rod part Ø10 mm			
FA-12	Rod part Ø12 mm			

#### JP-LDL2 series

Model name	Notes	Dimensions			
		А	В	С	
JP-LDL2-LE70WT20	Rod part Ø12 mm	20	71	171	
JP-LDL2-LE100WT30		30	101	201	
JP-LDL2-LE150WT30		30	151	251	



Dimensions (mm)

JP-LDL2

