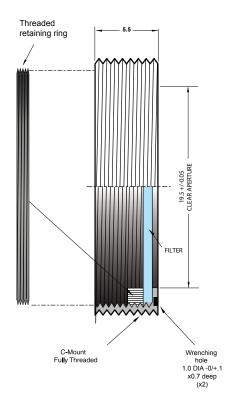
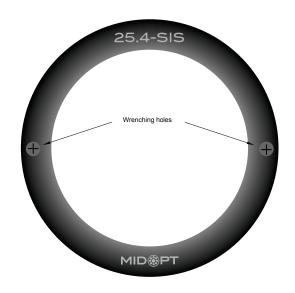

Profile View



Front View





NOTES:

- 1. Filter mount and retaining ring are black anodized aluminum.
- 2. This threaded filter screws into any C-mount camera so it is positioned directly in front of the sensor. Wrenching slots on the retaining ring aid in threading the filter into the camera body. A lens spanner wrench, pointed object or the upper anvils of a pair of vernier calipers can be used as wrenching tools. After installing the filter, the lens is threaded into the camera and the filter then sits immediately behind the lens.
- 3. Do not scale drawing. All dimensions are in mm.



Machine Vision Filters, Lenses and Accessories

322 Woodwork Lane, Palatine IL 60067 P: 847-359-3550 | info@midopt.com www.midopt.com M25.4-SIS

JANUARY 2017